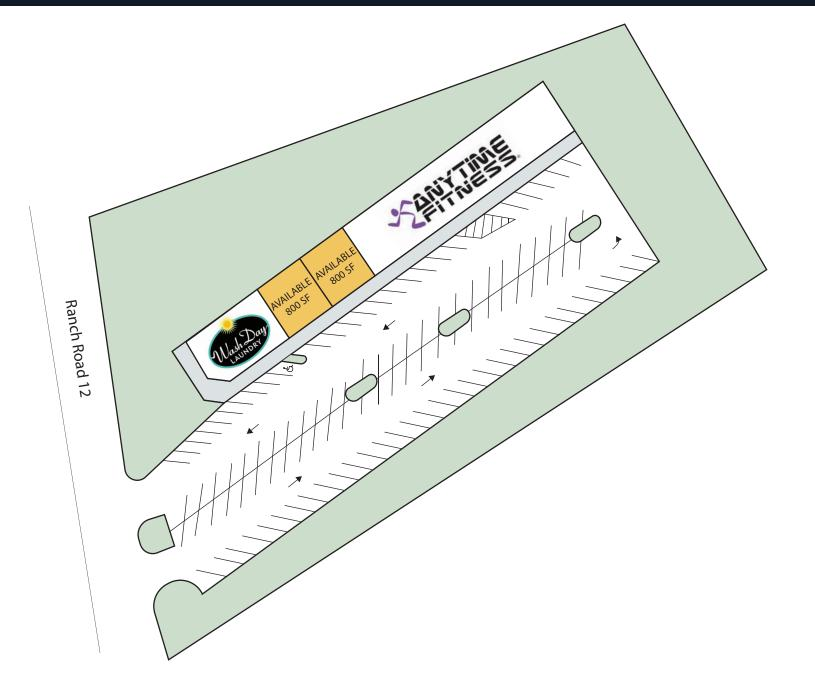

## 14306 RR 12 | 14306 RR 12, WIMBERLEY, TX 78676

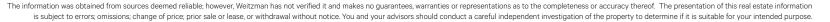


The information was obtained from sources deemed reliable; however, Weitzman has not verified it and makes no guarantees, warranties or representations as to the completeness or accuracy thereof. The presentation of this real estate information is subject to errors; omissions; change of price; prior sale or lease, or withdrawal without notice. You and your advisors should conduct a careful independent investigation of the property to determine if it is suitable for your intended purpose.



Floor Plan | 800 sf







## Floor Plan | 800 sf



